

AVAILABLE FINISHES:



Luma

FM-75710

PRODUCT DESCRIPTION

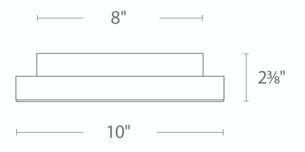
A heavenly glow radiates from the halo effect projected on the ceiling from around this surface mount, perfect for softer restaurant, commercial and hotel illuminations along withelevated home décors. And with its extra-long lifespan, Luma will stand up over time in terms of both style and productivity.

FEATURES

- ACLED driverless technology
- Etched acrylic shade
- Projects downward and back lights the mounting surface

SPECIFICATIONS

Rated Life	80000 Hours
Standards	ETL, cETL,Damp Location Listed,ADA
Input	120 VAC,50/60Hz
Dimming	ELV
Mounting	Can be mounted on ceiling or wall in all orientations
Color Temp	3000K
CRI	90
Construction	Die-Cast Aluminum and acrylic shade



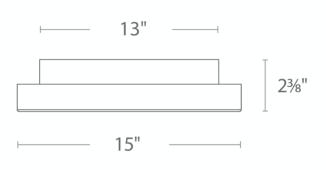
FM-75710

Model & Size	Color Temp	Finish	LED Watts	LED Lumens	Delivered Lumens
FM-75710 10"	3000K	BN Brushed Nicke	20W	1740	525

Example: FM-75710-BN

For custom requests please contact customs@modernforms.com





FM-75715

Project:	
Location:	
Fixture Type:	
Catalog Number:	

AVAILABLE FINISHES:



Luma

FM-75715

PRODUCT DESCRIPTION

A heavenly glow radiates from the halo effect projected on the ceiling from around this surface mount, perfect for softer restaurant, commercial and hotel illuminations along withelevated home décors. And with its extra-long lifespan, Luma will stand up over time in terms of both style and productivity.

FEATURES

- ACLED driverless technology
- Etched acrylic shade
- Projects downward and back lights the mounting surface

SPECIFICATIONS

Construction

Rated Life	80000 Hours
Standards	ETL, cETL,Damp Location Listed,ADA
Input	120 VAC,50/60Hz
Dimming	ELV
Mounting	Can be mounted on ceiling or wall in all orientations
Color Temp	3000K
CRI	90

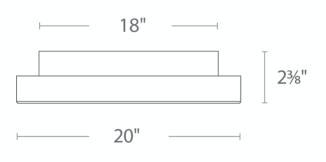
Die-Cast Aluminum and acrylic shade

Model & Size	Color Temp	Finish	LED Watts	LED Lumens	Delivered Lumens
FM-75715 15"	3000K	BN Brushed Nickel	36.5W	2995	780

Example: FM-75715-BN

For custom requests please contact customs@modernforms.com





FM-75720

Project:	
Location:	
Fixture Type:	
Catalog Number:	

AVAILABLE FINISHES:



Luma

FM-75720

PRODUCT DESCRIPTION

A heavenly glow radiates from the halo effect projected on the ceiling from around this surface mount, perfect for softer restaurant, commercial and hotel illuminations along withelevated home décors. And with its extra-long lifespan, Luma will stand up over time in terms of both style and productivity.

FEATURES

- ACLED driverless technology
- Etched acrylic shade
- Projects downward and back lights the mounting surface

SPECIFICATIONS

Construction

Rated Life	80000 Hours
Standards	ETL, cETL,Damp Location Listed,ADA
Input	120 VAC,50/60Hz
Dimming	ELV
Mounting	Can be mounted on ceiling or wall in all orientations
Color Temp	3000K
CRI	90

Die-Cast Aluminum and acrylic shade

Model & Size	Color Temp	Finish	LED Watts	LED Lumens	Delivered Lumens
FM-75720 20"	3000K	BN Brushed Nickel	42W	3505	1175

Example: FM-75720-BN

For custom requests please contact customs@modernforms.com